QUADRIO180



Arcluce

LED LUMINAIRES SUITABLE FOR WET LOCATIONS SUITABLE FOR MOUNTING WITHIN 1.2m (4ft) OF THE GROUND LEDS ARE NOT REPLACEABLE

WARNING:

ANY MODIFICATION TO THIS FIXTURE IS FORBIDDEN WITHOUT PRIOR AUTHORIZATION

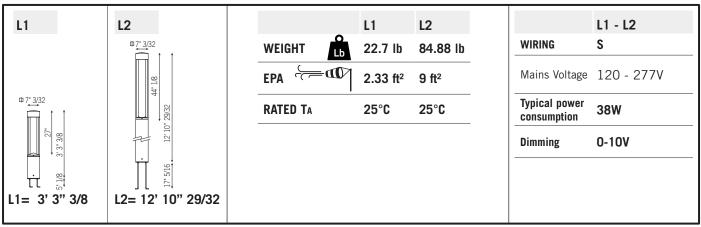
- Risk of fire/electric shock: turn off power before installation or maintenance.
- Risk of fire/electric shock: fixtures should always be installed, inspected and maintained in accordance with local and national electric codes by qualified electricians only.
- Risk of bodily injury or property damage: the fixture can only be installed on concrete bases that are structurally compatible and adequate to the installation and physical location. Compatibility needs to be confirmed by engineering analysis.
- Risk of burning: make sure fixture is cool when performing maintenance.
- Risk of burning: this fixture has been engineered for outdoor usage. Do not install in areas with limited ventilation where heat could build up in the fixture; failure to do so may cause an unsafe condition.
- Risk of burning: keep fixtures away from materials that may burn.
- Perform electrical and mechanical maintenance on a regular basis at least once per year. Harsh environments might require more frequent controls.
- Do not operate the fixtures with a missing or damaged shield.
- Do not place the fixture in contact with corrosive substances such as fertilizers, weed killers or detergents.
- Fixture screens should be cleaned on regular basis to ensure lighting performance are maintained.
- All gaskets, O-rings and sealing surfaces must be kept clean during installation and service; failure to do this may cause an unsafe condition.
 Read carefully these instruction before installing the fixture and retain for future reference.
- Specifications and dimensions subject to change without notice.

This data sheet and other technical documents continually updated can be accessed at www.arcluce-us.com

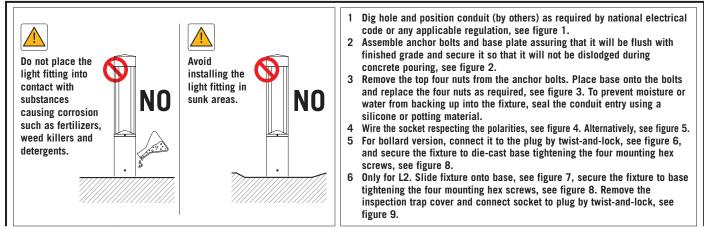
TOOLS

• 3mm Allen wrench
 • Adjustable wrench
 • Small slotted screwdriver

SPECIFICATION



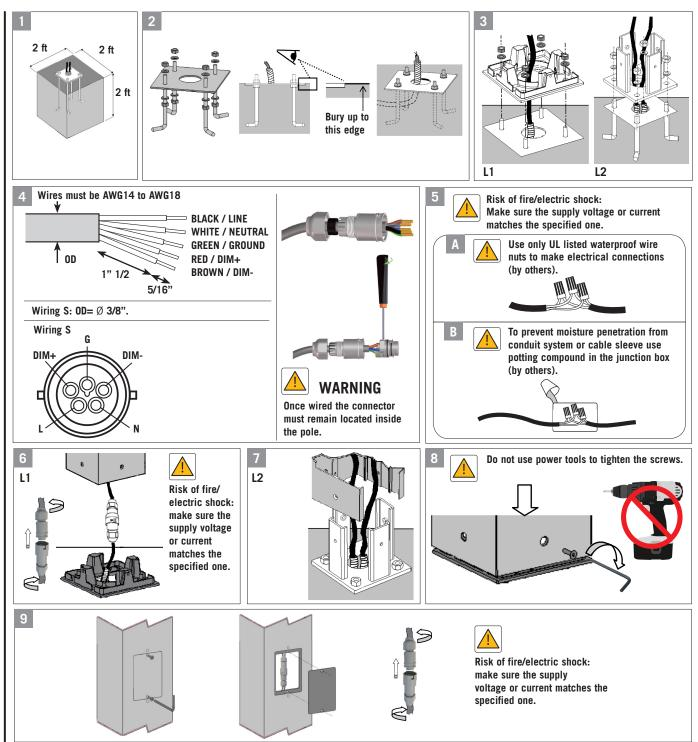
INSTALLATION



ENG

QUADRIO180





ACCESSORIES

